# MultiView Series



All MultiView Series Products support RGBHV, DVI, HDMI<sup>4</sup>, Composite<sup>1</sup>, S-Video<sup>1</sup> & Component Video<sup>1</sup>

#### MultiView -A/-S

#### Video & Audio or Serial

Supports L/R summed audio<sup>2</sup> or SPDIF audio<sup>3</sup>. Field configurable for serial, transmit only.

Feature	Benefit	
RepliSync Technology	Ensures perfect sync replication & timing, especially useful for multi-point distribution	
Multi-pole Filter Equalization	Provides source-like quality & enables HD resolutions across receiver's entire distance range	
Cascading	Transmitter cascading increases the number of ports from source	
Daisy-Chaining	Increases number of displays without adding transmitters, DAs & significantly reduces cable & labor costs	
Full Intercompatibility	All components including receivers with different distance tiers are compatible within the same MultiView-"x" Series	
AkuComp™ II	Optional 62ns skew compensation  mp™ II compensates for cable skew in absence of skew-free cable	
Simple to Adjust	External controls allow EQ & skew setup in less than 1 min	
Robust Design with ESD Protection	9 ,	

## MultiView -SAP

### Video, Stereo Audio & Addressable Duplex Serial

Stereo audio and serial supported simultaneously. Addressable capability allows independent two-way communication with each display in a multi-point distribution system, for both control and polling.



# **Combating the Skew Factor**

Variance in twist rates of standard UTP cable results in a color shift on the RGB channels. This "skew" can become noticeable at higher resolutions and longer distances. To combat skew, utilize approved skew-free cables or choose the AkuComp II option with Magenta receivers. Skew compensation is automatic with all MVII DVI Receivers.



<sup>1</sup> With optional multimedia breakout cable; <sup>2</sup> Both left and right channels from a stereo source are combined into one channel and are transmitted to both left and right speakers; <sup>3</sup> Field configurable; <sup>4</sup> Requires DVI to HDMI Adapter


#### **MultiView Series** MultiView -A/-S MultiView -SAP RGBHV Video, DVI-D Video Composite, Component, S-Video<sup>1</sup> L/R Summed<sup>2</sup> SPDIF<sup>3</sup> Stereo Serial Control Transmit Only<sup>3</sup> Addressable Duplex Audio with Serial ✓ **Transmitters** STx II-A, XRTx II-A/-S, DVI-TX XRTx II-SAP, DVI-TX 1-port T4 II-A/-S Octect-SAP 8-port Rackmount Transmitters<sup>4</sup> Dual-transmitters Morph-It TX-A/-S Morph-It TX-SAP **Distribution Amps** MultiView 9D 1 x 9 MultiView 9D⁵ Receivers AK600 II-SAP AK600 II-A/-S Single-VGA Output AK1200 II-A/-S AK1200 II-SAP Single-DVI Output DVI-RX - A/S DVI-RX - SAP **Matrix Switchers** Multiview 16x16 Mondo 16x16 to 256x512 Mondo Matrix III 1 With optional multimedia breakout cable: <sup>2</sup> Both left & right channels from a stereo source are combined into one channel and transmitted to both left & right speakers: <sup>3</sup>Field configurable; <sup>4</sup> Transmitter cards must be used with Morphit 4U chassis; <sup>5</sup> When used with these products, the serial capabilities will be limited to transmit only

## Morph-It



MAGENTA

### **Morph-It Accessories**



### Morph-It™ Rackmount Platform

For applications where multiple sources are located in close proximity, the Morph-It platform provides a modular and densely packed multi-transmitter chassis to eliminate the clutter of multiple boxes, external power supplies and redundant cabling. 16 field upgradable slots can deliver up to 32 MultiView transmitters in a single 4U chassis using Morph-It-"x" Dual-TX transmitter cards. The Dual-TX cards are available in –A/-S and –SAP versions.

# Matrix Switch Compatibility

MultiView products are fully compatible with Magenta's Mondo Matrix™ III switches, the world's largest, most scalable and only field upgradable full-matrix switching system with modular configurations from 16x16 to 256x512. The combined MultiView-Mondo Matrix system delivers flexible switching and long distance extension of audio, video and serial signals over UTP cabling.



www.tvone.com

Mondo Matrix III front/rear views



Toll Free: 800-721-4044

# One MultiView Series, Infinite Distribution Possibilities

MultiView products enable the distribution of audio, video and serial signals from one or more sources to a handful or even hundreds of displays. The following product types can be used individually or collectively to deliver an infinite number of configuration possibilities.

Point to Point

1,200 feet (AK1200) 1,000 feet (DVI-RX)

- Point to Multi-point
- Cascaded transmitters
- Daisy chained receivers
- Star configuration using multi-port transmitters
- Star configuration using distribution amplifiers
- Multi-point to Multi-point
- Full cross-point matrix switches
- Any combination of the above application types

In certain point to multi-point applications such as trains, store aisles and hallways, using Magenta's daisy-chaining capability can result in substantial savings in the cost of equipment, cabling, and labor. Significantly less cable is needed from one receiver to the next versus one from each receiver to the source or distribution amplifiers.

As an example, a stadium requiring 120 displays around the perimeter, each separated by 8m of cable length, would require the following cable lengths.

No Daisy Chaining

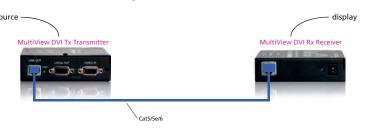
**Reducing Costs with Daisy-Chaining** 

Approx. 92,913ft / 28,320m

■ With Daisy Chaining<sup>1</sup> Approx. 9,198ft / 2,800m

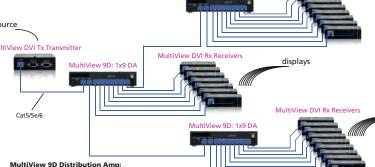
12 receivers per chain

# Signal Extension. UTP, Point to Point.



Signal Distribution, UTP.

Mu



# Signal Switching. UTP, Full Matrix.



Mondo Matrix III
Configureable in increments of 16 in

www.tvone.com

Toll Free: 800-721-4044

#### www.tvone.com Toll Free: 800-721-4044





1.0 lbs (0.45 kg)

# MultiView II

### The Benchmark in AV Signal Distribution over UTP Gets Even Better!

For years, Magenta Research's world renowned MultiView Series has overcome the limitations of standard cabling and helped to simplify the installation process by enabling the distribution of all video, audio and serial signals over a single UTP cable, with an unmatched distance range of 1,200ft/366m and support for resolutions greater than 1080p (1920x1200).

Now, MultiView is going a step further with the introduction of redesigned MultiView II products, including the MultiView II XRTx, STx, T4 and DVI transmitters, and AK600, AK1200 and DVI receivers. Offering full backwards compatibility with previously released MultiView products, these new building blocks are designed to make the replication of 1080p content even easier by introducing a variety of new features and upgrades, including:

# **MultiView II Improvements**

- Support for HDMI and DVI Displays and Sources fully backward compatible
- Totally revamped, all external configuration scheme with easy-to-use buttons and status LEDs
- Improved EDID & DDC modes of operation
- Improved sync control
- Fourth-pair configuration options (for aux data like serial and audio)
- Streamlined connector locations for more intuitive rack mounting
- Fully backwards compatible with all previously-manufactured MultiView equipment

# **MultiView II Transmitter Enhancements**



The MultiView II T4 (shown above, bottom) transmitter and the MultiView II STx (above, top) transmitter, in addition to gaining improved sync control and other MultiView II improvements, also add various EDID and DDC modes of operation, which their predecessors did not feature. These enhancements make it even easier to distribute 1080p (and higher) video to distances of 1,200 feet/366 meters.

# MultiView II for DVI and HDMI



MultiView DVI now manages massive HDMI and DVI Digital Video deployments. The MultiView II DVI transmitter and Receiver allow all existing MultiView and MONDO systems to route, switch and extend 1080p Digital Video. This new combination is fully compatible with installed systems, so upgrades and expansions can be done with the system LIVE and without renovating the infrastructure.

# **MultiView Series Specifications**

Receivers	MV II AK600	MV II AK1200	MV II DVI		
Max Distance (@ resolution)	600ft/183m (@1920x1200)	1200ft/365m (@1920x1200)	1000ft/305m (@1920x1200)		
Max Resolution (@ distance)	1920x1200 (@600ft/183m)	1920x1200 (@1200ft/365m)	1920x1200 (@1000ft/305m)		
Daisy Chain	✓	✓	✓		
Skew Compensation	Option	✓	✓		
Functionality Versions <sup>1</sup>	-A, -S, -SAP	-A, -S, -SAP A, -S, -SAP A, -S			
Connectors		(1) 4-pin phoenix <sup>2</sup> , (1) HD-15 (out), (1) RJ-45-in, (1) RJ-45-out, (1) DB9-M (-SAP)			
Power Supply		5VDC@ 1000mA max, 6W max			
Size (HxWxD) inches/cm	1.2 × 5.5 × 3.6 / 3.0 × 14.0. × 9.2	1.2 x 5.5 x 3.6 / 3.0 x 14.0 x 9.2	1.2 x 5.5 x 3.6 / 3.0 x 14.0 x 9.2		
Weight of Unit <sup>4</sup>	1.0 lbs (0.45 kg)	1.0 lbs (0.45 kg)	1.0 lbs (0.45 kg)		

Transmitters	MV II STx	MV II XRTx	MV II T4	Octet	MV II DVI
Maximum Distance and Resolution	Receiver Dependent				
DDC Support	✓	✓	✓	✓	✓
Local Out / Cascade	-	√4	√4	✓	√4
UTP Ports	1	1	4	8	1
Functionality Versions	-A	-A, -S, -SAP	-A/-S	-SAP	-A, -S, -SAP
Connectors	(1) 3.5mm audio-in, (1) HD15-F (in), (1) RJ-45-out	(1) 4-pin phoenix, (2) HD15-F (in, out), (1) RJ-45-out, (1) DB9-F (-SAP)	(2) HD15-F (in, out),		(1) 4-pin phoenix, (2) DVI-D (in, out), (1) RJ-45-out, (1) DB9-F (-SAP)
Power Supply	5VDC@ 260mA max 1.3W max	5VDC@ 750mA max 5W max	5VDC@ 900mA max 5W max	12VDC @ 1500mA max 18W max	5VDC@ 750mA max 5W max
Size (HxWxD) inches/cm <sup>3</sup>	1.38 x 3.62 x 4.38 / 3.5 x 9.2 x 11.1	1.2 x 4.2 x 4.3 / 3.0 x 10.7 x 10.9	1.2 x 5.6 x 4.5 / 3.0 x 14.2 x 11.4	1.75 × 8.7 × 6.0 / 4.4 × 22.1. × 15.2	1.2 × 4.2 × 4.3 / 3.0 × 10.7 × 10.9

General Specifications		
Supported Cables	Category 5, 5e and 6 Unshielded Twisted-Pair (UTP) or Shielded Twisted-Pair (STP) and Skew Free Cabling	
Supported Video Formats	DVI-D, HDMI, RGBHV, RGBS, RGsB, RsGsBs, component video <sup>6</sup> , S-video <sup>5</sup> & composite video <sup>5</sup>	
Compliance	CE; FCC Class A; IC Class A; RoHS.	
Impedance (Source/Destination)	Video: 75 ohms; Audio (if any): 600 ohms max; SPDIF (if any) 75 ohms	
Temperature / Humidity Tolerance	Operating: 32°-104°F (0°-40°C) Storage: -40° - 158°F (-40° - 70°C) / 10-90% non-condensing	
Limited Warranty	5 years parts and labor	

1.4 lbs (0.63 kg)


2.3 lbs (1.04 kg)

<sup>1</sup> Use Skew Comp if using non-skew free cable and high resolution and distances are required;

0.60 lbs (0.27 kg)

- <sup>2</sup> Used for Audio-out or serial-out in -A and serial-out in -S versions; <sup>3</sup> Unit weight/dimensions, contact Magenta for shipping weight/dimensions;
- <sup>4</sup> Local VGA output can be used for local monitoring or for cascading to any other transmitter type for additional outputs. External splitters may be used to distribute audio and serial signals to cascaded transmitters; <sup>5</sup> Requires optional multi-media breakout cable

1.0 lbs (0.45 kg)



Weight of Unit<sup>3</sup>

tvONE, 2791 Circleport Drive, Erlanger, KY 41018
Tel 859-282-4044 | Fax 859-282-8225 | www.tvone.com

Magenta Research, MultiView, Mondo Matrix, Mondo Direct, Infinea, Morph-It, RepliSync and AkuComp are all trademarks of Magenta Research. Copyright 2014

Specifications subject to change without notice.

# *MultiView*™

SERIES



# The Benchmark for AV Extension and Switching over UTP

- ► Supports analog and digital video
- ▶ Optional audio and/or addressable serial, all on a single UTP
  - ► Full distribution solution—combine DA's and daisy-chain receivers to meet any footprint
  - ► The best replication quality and 24/7/365 uptime (100,000 hours MTBF)
    - ► Switching from 16x16 to 256x512

### You need a display where? No problem!

Since its launch almost 15 years ago, Magenta Research's MultiView line of extension and switching products has set the standard for Pro A/V signal distribution over UTP cable. Designed with a building-block approach, MultiView products easily adapt to any installaion footprint, all while delivering the industry's best signal replication and the highest reliability in the business.



SWITCHING ► EXTENSION ► DISTRIBUTION

 www.tvone.com
 Toll Free: 800-721-4044
 www.tvone.com
 Toll Free: 800-721-4044